[7] Equal Employment and Child Welfare

Measures to Ensure Equal Opportunity and Treatment between Men and Women in Employment

Overview Outline of Measures to Ensure Equal Opportunity and Treatment between Men and Women in Employment

The Equal Employment Opportunity Act prohibits discrimination against workers on the basis of gender in terms of recruitment, employment, assignment, promotion, demotion, training, specified welfare program, change in job type and employment status, encouragement of retirement, mandatory retirement age, dismissal, and renewal of the labor contract. The Act also prohibits indirect discrimination and disadvantageous treatment on the basis of pregnancy or childbirth, etc.

The Employment Environment and Equal Employment Department of the Prefectural Labour Bureau provide administrative guidance to enterprises in order to ensure full compliance with the Equal Employment Opportunity Act. The Offices also respond to consultations from workers, etc. by providing advice, guidance, and recommendations in the name of the director-general of the office and by helping them settle conflicts individually through conciliation at the Equal Opportunity Conciliation Conference.

Points of the Equal Employment Opportunity Act

	ach stage of employment management (Articles 5 and 6)
	ment, employment, assignment (including allocation of duties and grant
	ified welfare program, change in job type and employment status,
encouragement of retirement, mandatory retirem	ent age, dismissal, and renewal of the labour contract
Prohibition on indirect discrimination (Article 7)	
• Taking measures which apply a criterion concernin	g a person's condition other than the person's sex, and which is
specified by Ordinance of the Ministry of Health, L	abour and Welfare as measures that may cause a virtual discrimination
by reason of a person's sex is prohibited except in	a case where there is a legitimate reason to take such measures.
[Measures specified by Ordinance of MHLW]	-
To require workers' height, weight, and physi	cally strength when recruiting and employing workers
Requiring changing residences as a condition	for recruitment, employment, promotion, or change in job type of
workers	
To require experience of transfer when prom	oting workers
* Although acts other than those specified by m	inisterial ordinances do not constitute violation of the Equal Employment
Opportunity Act, they may possibly judged a	s indirect discrimination in trial.

Prohibition, etc. of Disadvantageous Treatment by Reason of Marriage, Pregnancy, Childbirth, etc. (Article 9)

• Prohibition on stipulating marriage, pregnancy, or childbirth as a reason for retirement of women workers

- Prohibition on dismissal due to marriage
- Prohibition on dismissal or give disadvantageous treatment by the reasons of pregnancy, childbirth, acquisition of maternity leave, or other reasons provided by ministerial ordinance of MHLW.
- Dismissal of women workers who are pregnant or in the first year after childbirth shall be void unless the employers prove that dismissals are not by reasons of pregnancy, etc.

Measures concerning sexual harassment (Article 11)

 Obligating employers to take necessary measures in terms of employment management to prevent sexual harassment in the workplaces

Measures concerning pregnancy/ childbirth, etc. harassment (Article 11-2)

• Obligating employers to take necessary measures in terms of employment management to prevent pregnancy/childbirth, etc. harassment in the workplace

Measures for maternal health management (Articles 12, 13)

• Obligating employers to secure the necessary time off so that pregnant or female workers, during pregnancy or after childbirth, may receive the health guidance and medical examinations and necessary measures to enable the female workers to comply with the directions they receive based on the health guidance and medical examinations. Support for positive action by the government (Article 14)

 Consultation and other supports may be provided by the government for employers that take active efforts (positive action) so as to remove difference actually existing between men and women in employment

Relief measures for the cases of disputes between workers and employers

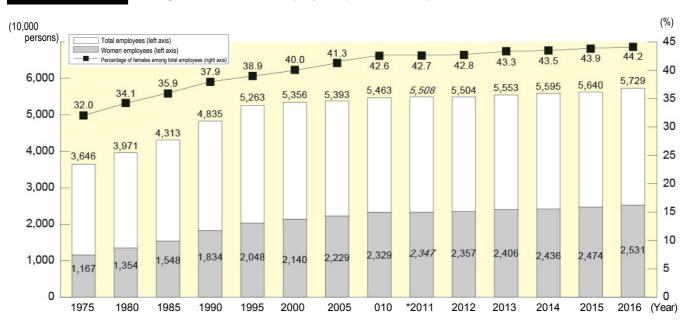
- \odot Voluntary resolution of complaints from the workers of the workplace (Article 15)
- O Assistance in the resolution of disputes by the director general of Prefectural Labour Offices (Article 17)
- O Conciliation at the Equal Opportunity Conciliation Conference (Articles 19 through 27)
 - Conciliation shall be commenced upon application from either party or both parties involved in the dispute.
 - Prohibition on disadvantage treatment by reasons of making requests to the Head of Bureau of labour or conciliation application, etc.

Guidance necessary for law enforcement

- Request for reports and provision of advice, guidance, and recommendations by the Minister of Health, Labour and Welfare or the director – general of Prefectural Labour Offices (Article 29)
- Disclosure of names of enterprises that do not comply with the recommendations of the Minister of Health, Labour and Welfare (Article 30)
- O Civil fine of not more than ¥200,000 yen in case of not making a required report or making a false report (Article 33)

* Prohibition on disadvantageous treatment due to pregnancy/childcare, etc., prevention of sexual harassment and pregnancy/ childbirth harassment and obligations to maternal health management are also applicable to the dispatched workers. (Article 47-2 of the Worker Dispatching Act) **Detailed Data 1**

Changes in Number of Employees (all industries)



Source: "Labour Force Survey", Statistics Bureau, MIC

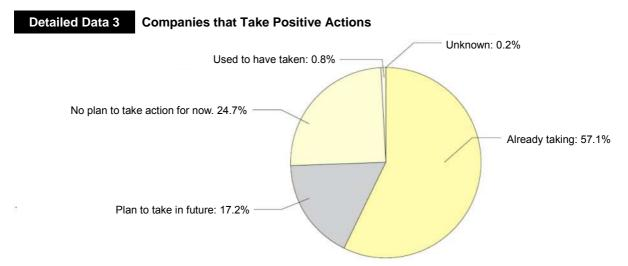
* The 2011 statistics are obtained by supplementing and estimating the reference numbers from March through August due to the impact of the Great East Japan Earthquake, taking the estimated population based on the 2005

Census (old standard) as a benchmark.

Note) The 2011 figures (Italics) are the retroactively estimated population based on the results of the 2010 Census.

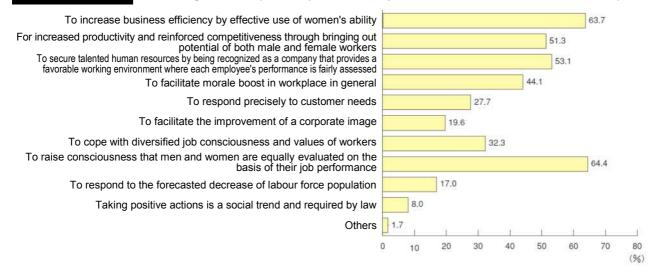


Source: "Basic Survey on Wage Structure", MHLW



Data: "FY2014 Basic Survey of Gender Equality in Employment Management", Ministry of Health, Labour and Welfare, Equal Employment, Children and Families Bureau, MHLW

Detailed Data 4 Percentage of Enterprises by Reason Why Promotion of Positive Actions is Required



Source: "FY2014 Basic Survey of Gender Equality in Employment Management", Employment Environment and Equal Employment Bureau, MHLW

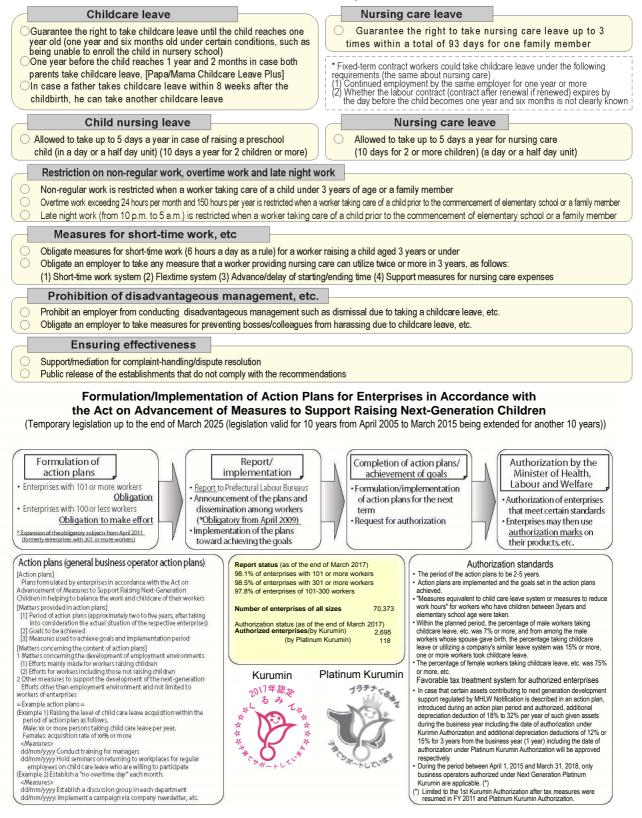
(Companies "currently dealing with positive action" and companies who "will deal with positive action in the future=100.0%)

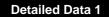
Promotion of Measures to Support Balancing Work and Child Rearing/Family Care

Overview

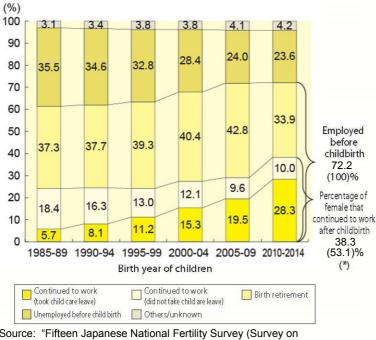
In order to realize a society in which all workers who are eager to work while raising their children or taking care of family members can do so with a sense of security efforts have been made in developing a good work-life balance support system in accordance with the Child Care and Family Care Leave Act and creating workplace environment in which workers can easily utilize the system, etc. and with the aim of improving the percentage of females who continue to work after giving birth and the percentage of males taking child care leave, etc.

Outline of the Child Care and Family Care Leave Act





Percentage of Females who Continued to Work after Child Birth (by ages of child birth, composition of employment status before and after the first birth)



Source: "Fifteen Japanese National Fertility Survey (Survey on Married Couples)", National Institute of Population and Social Security Research

(*) The figures in parentheses indicate the percentage of females that continued to work after childbirth calculated by setting those employed before childbirth to be 100.

Detailed Data 2 Percentage of Workers Taking Child Care Leave by Gender

		(Unit: %)
	Percentage of female workers who took child care leave among all female workers who had child birth	Percentage of male workers who took child care leave among all male workers whose spouses had child birth
FY2005	72.3	0.50
FY2007	89.7	1.56
FY2008	90.6	1.23
FY2009	85.6	1.72
FY2010	83.7 [84.3]	1.38 [1.34]
FY2011	[87.8]	[2.63]
FY2012	83.6	1.89
FY2013	83.0	2.03
FY2014	86.6	2.30
FY2015	81.5	2.65

Source: "Basic Survey of Employment Management of Women" (FY2005), Employment Environment and Equal Employment Bureau, MHLW "Basic Survey of Gender Equality in Employment Management", Employment Environment and Equal Employment Bureau, MHLW (FY2007, FY2008, FY2009, FY2010, FY2011, FY2012, FY2013, FY2014, FY2015)

(Note) The percentages for FY2010 and FY2011 in square brackets indicate nationwide figures excluding lwate, Miyagi, and Fukushima Prefectures.

Detailed Data 3

Percentage of Workers Taking Family Care Leave by Gender

			(Unit: %)
	Total of males and females	Males	Females
FY2012	3.2	3.5	2.9

* The percentage of workers who took family care leave among all workers providing family care Source: "Employment Status Survey" (2012), Ministry of Internal Affairs

Measures for Part-Time Working

Overview Outline of Measures for Part-Time Working

In recent years, part-time workers have increased significantly and played essential roles in workplace. However, the treatment of part-time workers is not necessarily commensurate with their performance. It has been an issue to make part-time working attractive working styles so that part-time workers can exert their abilities effectively.

Outline of the Act on Improvement, etc. of Employment Management for Part-Time Workers

Improving part-time workers' satisfaction, securing equal/balanced treatment comparing with that of regular workers, and promoting transformation to regular workers, etc. in order to create an employment environment for part-time workers to be able to effectively perform with their full abilities

1 Delivery of documents of working conditions and explanation obligation

- In addition to the obligation to deliver documents under the Labour Standards Act, business operators are also obliged to indicate clearly document on any increases in wages, retirement allowances, bonuses, and consultation contact point (otherwise punishable by a civil fine)(Article 6)
- When employing part-time workers, business operators are obliged to explain to part-time workers the revised measures regarding employment management (Article 14, section 1).
- Upon request from part-time workers, business operators are obliged to explain to them matters considered when making decisions regarding their treatment (Article 14, section 2).
- Business operators are obliged to develop a system dealing with consultation from part-time workers (Article 16).

2 Promotion of securing equal/balanced treatment

- "The principles of treatment of part-time workers" (As widely for all part-time workers, for the treatment of part-time workers, the difference in the treatment of regular workers, taking into account the job description, the system of the utilization of human resources and others, are deemed unreasonable be those must-have.) (Article 8).
- Prohibiting discriminatory treatment regarding part-time workers who should be treated equally to regular workers (Article 9).
 "Part-time workers who should be treated equally to regular workers": Part-time workers whose job description and the system of the utilization of human resources are the equivalent to those of regular workers (elimination of conditions for a labour contract without a definite period)
- With regard to other part-time workers, business operators are obliged to endeavor to ensure that part-time workers' treatment is balanced with that of regular workers in terms of the decision of wages, the implementation of education and training, and the utilization of welfare facilities according to their various working conditions (Article 10-12).

3 Promotion of transformation to regular workers

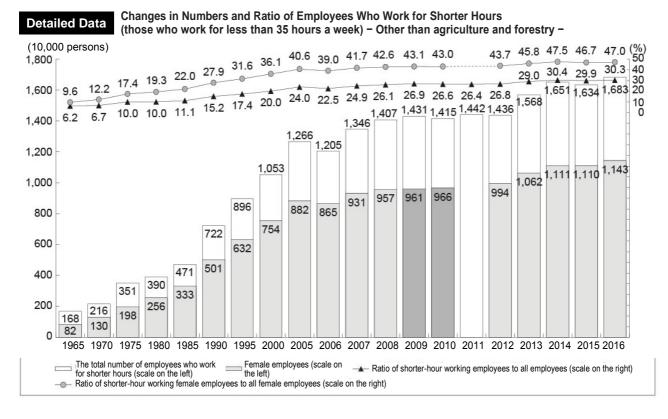
Business operators are obliged to take measures to promote their transformation to regular workers, including (i) when recruiting
a regular worker making the position known to part-time workers, (ii) when newly assigning a regular worker providing part-time
workers with the opportunity to applying for the position, and (iii) establishing examination systems for transformation to regular
workers, etc. (Article 13)

4 Complaint handling/dispute resolution assistance

- Business operators are obliged to make efforts to achieve voluntary resolution of complaints (Article 22)
- Establishment of dispute resolution assistance and conciliation by the Director of the Prefectural Labour Bureau with regard to obligatory provisions (Article 23-26)

5 Securing Effectiveness

- Request for report and provision of advice, guidance, and recommendations by the Chief of the Prefectural Labour Bureau (delegated by the minister of MHLW) (Section 1, Article 18).
- Creation of a system for a civil fine for not reporting or making a false report (Article 30).
- Creation of a system for disclosing names of those that do not comply with advice by the minister of MHLW (Section 2, 18).



(Note) 1. "Employees who work for shorter hours" indicate those not engaged in agriculture or forestry (excluding those on leave) that work less than 35 hours a week.

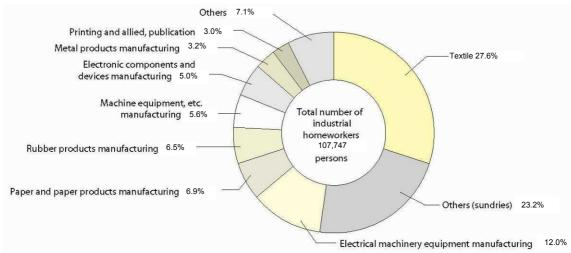
2. "Total number of employees who work for shorter hours" for 2011 are complementary estimates and "ratio of shorter-hour working employees to all employees" indicates reference figures calculated based on complementary estimates. (Resource) "Labour Force Survey", Statistics Bureau, MIC

Measures for Industrial Homework and Telework at Home

Overview

Outline of Measures for Industrial Homework

The delivery of the industrial homework record book, the decision and announcement of the minimum industrial homework wages, and measures such as securing the health and safety are promoted.



Ratio of number of industrial homeworkers by industry

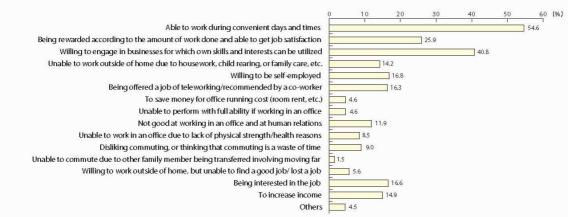
Source: "Survey of Industrial Homework" (October 2016), Employment Environment and Equal Employment Bureau, MHLW

Outline of Measures for Telework at Home

Telework at home, a style of working at home utilizing information and communications technology to provide services based on service contracts, is becoming popular as a flexible work style to allow workers who raise children or take care of family members to balance working life and family life and is drawing public attention and interest.

In order to make telework at home a favorable working style, the MHLW is promoting publicity and enlightenment activities on guidelines and implementing support programs for teleworkers at home and orderers.

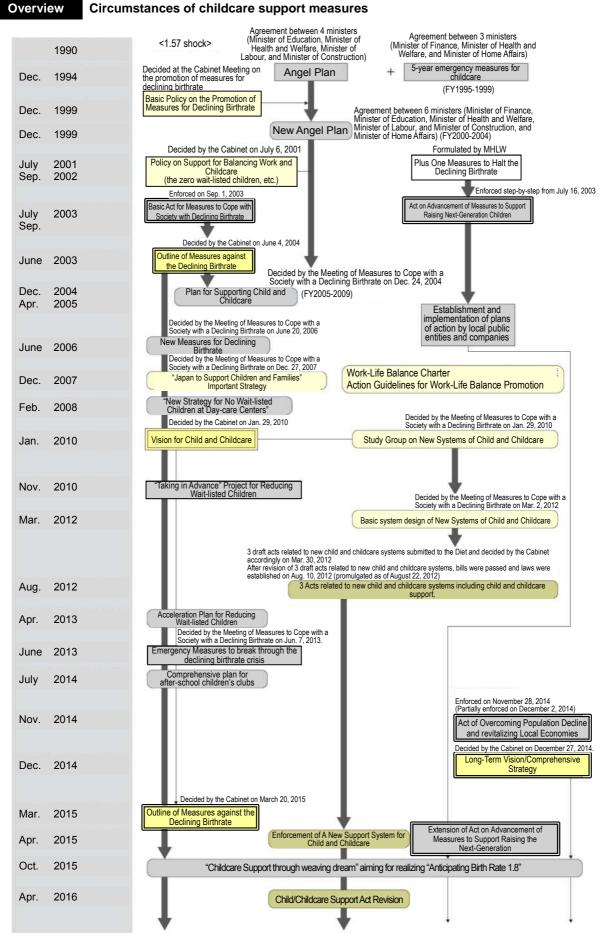
Besides, the number of telework at home as of 2013 is estimated at 1.264 million people.



Reasons to start telework at home (multiple answers)

Source: Mitsubishi UFJ Research and Consulting Co., Ltd. "Home work survey report" (project commissioned by MHLW, 2012)

Birthrate Decline Measures



Current Status of Various Childcare Support Projects

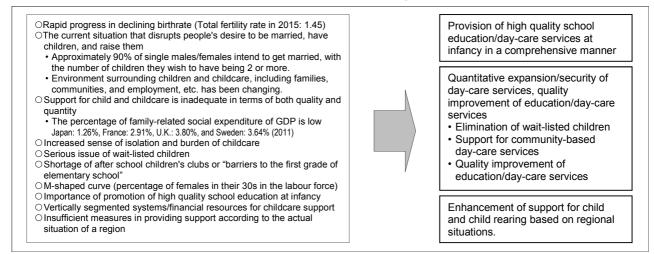
	F	Project name	Contents	Actual status
User support	User	r support projects	Provision of information on education/child care/public health and regional support projects for child rearing in the neighborhood where children and their parents live, and provision of consultation and advice if necessary, as well as contact arrangements with relevant organizations.	1,445 centers (based on FY 2015 grant decision base) *including 295 centers of maternal and child health type
Home-visit support	Visit infar	to all families with hts	Visiting all families with infants within 4 months after childbirth to provide information on childcare support and identify childcare environment, etc.	1,733 municipalities (as of April 1, 2016)
Home-vis		e-visiting childcare port services	Visiting families with children requiring childcare support to provide assistance and technical guidance, etc. on childcare/homework	1,459 municipalities (as of April 1, 2016))
and	Com supp	nmunity child care port centers	Opening of community-based exchange of parents and infants and provision of consultation/assistance etc. on childcare, etc.	7,063 centers (FY 2015 grant decision base)
Gathering places for parents and children	Child	d center services	Providing group/individual guidance for children via playing, upbringing/guidance for after-school children, development of community based activities such as Mothers' Clubs, etc., upbringing/guidance for older children, consultation for childcare families, etc.	4,613 centers (2,770 public centers and 1,843 private centers)(as of October 2015)
		porary childcare porary day-care) ices	Providing temporary day-care services for children in nursery schools, kindergartens, certified child care centers and other places in case that child care for infants becomes difficult at home.	9,718 facilities (FY 2015 grant decision base) *Sum of both general and free time utilization types
Day-care services	Short-term childcare support services	Short-term admission for daily life assistance (short-stay) services	Providing day-care/protection services at facilities capable of providing appropriate protection, including foster homes, etc., in case of parents being unable to engage in childcare due to physical/mental/environmental reasons, including sickness and exhaustion, etc. (up to 7 days in principle)	740 facilities (FY 2014 grant decision base)
	Short-ter suppor	Night-time nursing, etc. (twilight) services	Providing day-care services at facilities capable of providing appropriate protection, including foster homes, etc., in case of parents having difficulty taking care of their children for being absent on weekday evenings or on holidays due to occupational reasons, etc. Overnight stay is available.	375 facilities (FY 2014 grant decision base)
Mutual-aid	Fam servi	ily support center ices	809 centers (FY 2015 grant decision base)	

Current Status of Diverse Day-Care Measures

Project name	Contents	Actual status	Establishments in regions
Certified day-care centers	Facilities to provide day-care services for infants needing nursing care in place of parents working day time, etc. (open 11 hours,8 day-care services hours, approx. 300 days, in principle)	Day-care centers: 26,237 Infant users: 2.39 million (as of April 1, 2016)	1.31 centers per elementary school district
Extension childcare businesses	Providing services of over 11 open hours	20,738 sites (Actual results for FY2015) * Standard time approved	• 79.0% of licensed day-care centers
Night time childcare businesses	Providing night time day-care services up to around 22:00 (* open hours of approx. 11 hours)	81 centers (as of April 1, 2015)	 0.31% of licensed day-care centers 0.05 centers per municipality
Sick childcare businesses	Sick children in regions are temporarily taken care of by nurses, etc. in special rooms attached to hospitals/day-care centers, etc.	2,226 centers (FY 2014 grant decision base)	 1 center per 1,075 children using licensed day-care centers 1.28 centers per municipality
Family-style day-care services	Nursery teachers that have received training or family-style caregivers authorized by the mayors of municipalities via training providing day-care services at their residences in cooperation with day-care centers for a small number of children mainly younger than 3 who received authorization of the need of nursing care	958 cases (as of April 1, 2016)	• 0.55 caregivers per municipality

(Note) Total number of municipalities is 1,741 (as of October 10, 2016). The number of public elementary schools, as used for determining elementary school district, is 20,083 ("FY 2016 School Basic Survey", MEXT).

- Current Status and Issues concerning Childcare -



* "School education" denotes education for children before entering elementary school, as stipulated in the School Education Act (school education at infancy), whereas "day-care services" denotes day-care for infants, as stipulated in the Child Welfare Act. Hereinafter the same.

Purpose and Main Points of the Child and Childcare Support System (implemented from April 2015)

Purpose of the 3 Acts related to Child and Childcare

With the basic understanding that parents or guardians are primarily responsibility for childcare and in consideration of the three-party agreement between Liberal Democratic Party, Komeito, and Democratic Socialist Party, promotion of school education/day-care services at infancy and community-based child and childcare support in a comprehensive manner * 3 acts related to child and childcare systems are (1) support for child and child rearing (2) partially revised act on certified child care centers and (3)

3 acts related to child and childcare systems are (1) support for child and child rearing (2) partially revised act on certified child care centers and (3) act on development of relevant acts including partially revised act on child welfare.

♦ Main points

 [1] Creation of common benefits across certified child care centers, kindergartens, and day-care centers ("facility type benefits") and benefits for small-scale day-care services, etc. ("community-based day-care benefits")



- Community-based day-care benefits are used for eliminating waitlisted children and securing day-care functions in regions where the number of children is decreasing
- [2] Improvement of the certified child care center system (improvement of kindergarten and day-care center cooperation type certified child care centers, etc.)
 - Kindergarten and day-care center cooperation type certified child care centers will involve unification of their certification and guidance/supervision and legal establishment as a school and child welfare facility
 - · Financial measures for certified child care centers are unified into "facility type benefits"
- [3] Enhancement of child and childcare support according to the actual situation in the individual regions ("community-based child and childcare support projects", including user support, community child care support centers, and after school children's clubs)

[4] Municipal-led projects

- · Municipalities formulate implementation plans according to local needs and provide benefits/services
- The government and prefectures shall provide multi-layered support to the primary implementers of municipalities

[5] Financial support from all of society

Assumes that permanent financial resources will be secured by the government and local governments through the increase in consumption tax (Quantitative expansion/quality improvement of early childhood education/day-care services/childcare support will require additional financial resources of approximately ¥1 trillion, including approximately ¥0.7 trillion secured by raising the consumption tax rate)

[6] Promotion system of the government

• Unification of promotion systems of the government that differ across different systems (establish child/childcare headquarters within the Cabinet Office)

[7] Establishment of Child and Childcare Conferences

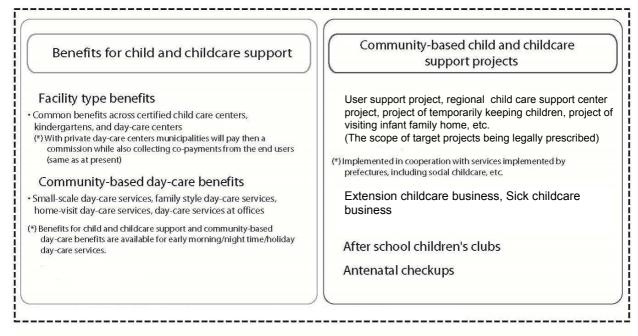
 Establishment of Child and Childcare Conferences as a system in which experts, local governments, representatives of business operators, representatives of workers, those actually engaged in childcare and childcare support, etc. (those engaged in child and childcare support related businesses) can participate in the government process of making childcare support policies, etc.

• Obligating municipalities, etc. to make the effort to establish a council system (local version of Child and Childcare Conference)

[8] Enforcement time

Officially enforced in April, 2015.

Outline of Benefits/Projects in Accordance with the Act on Child and Childcare Support



Revision of the Act on Certified Child Care Centers

O Creation of "unified institutions legally established as both a school and child welfare facility" (new "kindergarten and day-care center cooperation type certified child care center") via revision of the Act on Certified Child Care Centers

- Transition from existing kindergartens and day-care centers is not an obligation but will be politically promoted · Establishing entities shall be limited to the government, local governments, educational institutions and social welfare juridical persons (entry of joint-stock corporations etc. is not allowed)
- O Financial measures will be unified as "facility type benefits" that are common to all certified child care centers, kindergartens, and day-care centers, including the existing 3 types
 - \rightarrow Securing stable financial resources, including through consumption tax

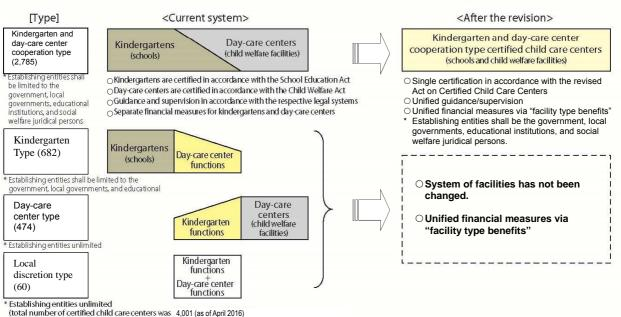
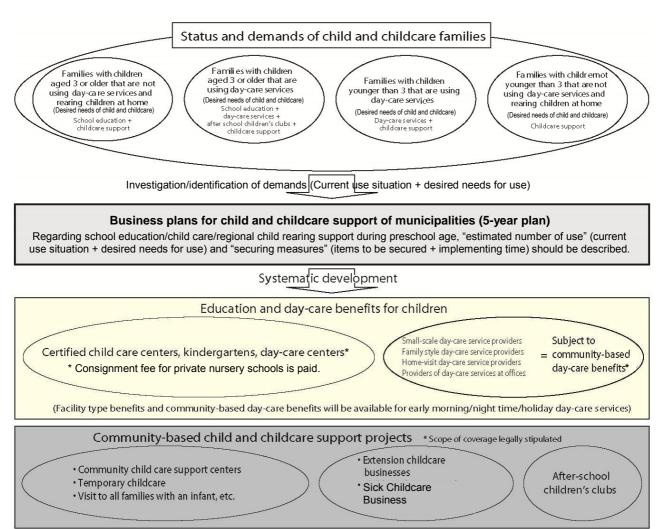


Image of support project plan for municipal child and child rearing

○ Support project plan for municipal child and child rearing is a supply and demand plan about support for infant school education /childcare/regional child rearing support during a period of 5 years. (Municipality-led new system)



* Certified facilities and business operators that are confirmed by municipalities shall be subject to facility type benefits and community-based day-care benefits

Day-Care Centers, etc. Detailed Data 1 Changes in Number of Day-Care Centers, etc.

- -

Number of day, some contern							(As of April 1	of each year)	
	Numbe	er of day-care	centers	Capaci	ty of day-care	centers	Number of child	dren enrolled in d	ay-care centers
Year	Total (centers)	Publicly managed (Public, from 2004)	Privately managed (Private, from 2004)	Total (persons)	Publicly managed (Public, from 2004)	Privately managed (Private, from 2004)	Total (persons)	Publicly managed (Public, from 2004)	Privately managed (Private, from 2004)
2001	22,214	12,589	9,625	1,936,881	1,086,452	850,429	1,828,225	954,781	873,444
2002	22,268	12,426	9,842	1,957,504	1,080,335	877,169	1,879,568	967,901	911,667
2003	22,354	12,246	10,108	1,991,145	1,074,521	916,624	1,920,599	970,405	950,194
2004	22,490	12,358	10,132	2,028,110	1,100,268	927,842	1,966,958	1,002,001	964,957
2005	22,570	12,090	10,480	2,052,635	1,087,834	964,801	1,993,796	987,854	1,005,942
2006	22,699	11,848	10,851	2,079,317	1,076,548	1,002,769	2,004,238	967,503	1,036,735
2007	22,848	11,602	11,246	2,105,254	1,063,369	1,041,885	2,015,337	944,566	1,070,771
2008	22,909	11,327	11,582	2,120,934	1,046,694	1,074,240	2,022,227	919,559	1,102,668
2009	22,925	11,009	11,916	2,131,929	1,025,838	1,106,091	2,040,934	901,119	1,139,815
2010	23,069	10,760	12,309	2,158,045	1,010,317	1,147,728	2,080,072	890,477	1,189,595
2011	22,959	10,242	12,717	2,170,898	973,004	1,197,894	2,094,552	856,687	1,237,865
2012	23,685	10,280	13,405	2,240,424	978,870	1,261,554	2,177,158	865,557	1,311,601
2013	24,036	10,031	14,005	2,288,805	965,139	1,323,666	2,219,603	849,642	1,369,961
2014	24,424	9,791	14,633	2,335,328	949,541	1,385,787	2,266,794	834,845	1,431,949
2015	25,465	9,568	15,897	2,449,168	929,337	1,519,831	2,336,244	818,513	1,517,731

Source: "Report on Social Welfare Administration and Services", Administrative Report Statistics Office to the Director-General for Statistics and Information Policy, MHLW

(Note) 1. Categories of "Publicly managed" and "Privately managed" were changed to "Public" and "Private" in 2004.

2. The figures for 2011 exclude Miyagi Prefecture (but do not exclude Sendai City) and Fukushima Prefecture (but do not exclude Koriyama City and Iwaki City) and the figures for 2012 exclude some parts of Fukushima Prefecture (but do not exclude Koriyama City and Iwaki City) due to the impact of the Great East Japan Earthquake.

3. For 2015, a sum of "nursery schools" and "certified kindergartens with both childcare and nursery services available".

4.For 2015, "Capacity of day-care centers" refers to the capacity available pursuant to the Act on Child and Childcare Support.

Detailed Data 2 Changes in Number of Children's Recreation Facilities Established

Year		Child centers			Child play space	
real	Total	Public managed	Private managed	Total	Public managed	Private managed
1965	544	412	132			
1970	1,417	1,295	122	2,141	2,049	92
1975	2,117	1,769	348	3,234	3,097	137
1980	2,815	2,376	439	4,237	4,092	145
1985	3,517	2,943	574	4,173	4,025	148
1990	3,840	3,137	703	4,103	3,958	145
1995	4,154	3,275	879	4,150	3,975	175
1997	4,267	3,312	955	4,181	4,007	174
1998	4,323	3,287	1,036	4,152	3,984	168
1999	4,368	3,295	1,073	4,143	3,995	148
2000	4,420	3,259	1,161	4,107	3,933	174
2001	4,577	3,255	1,322	4,025	3,840	185
2002	4,611	3,244	1,367	3,985	3,799	186
2003	4,673	3,210	1,463	3,926	3,741	185
2004	4,693	3,187	1,506	3,827	3,646	181
2005	4,716	3,200	1,516	3,802	3,643	159
2006	4,718	3,125	1,593	3,649	3,477	172
2007	4,700	3,051	1,649	3,600	3,430	170
2008	4,689	3,022	1,667	3,455	3,292	163
2009	4,360	2,757	1,603	3,407	3,298	109
2010	4,345	2,732	1,613	3,283	3,193	90
2011	4,318	2,673	1,645	3,164	3,096	68
2012	4,617	2,869	1,748	3,065	2,997	68
2013	4,598	2,804	1,794	2,785	2,702	83
2014	4,598	2,794	1,804	2,742	2,676	66
2015	4,613	2,770	1,843	2,781	2,718	63

Source: "Survey of Social Welfare Institutions", Social Statistics Office to the Director-General for Statistics and Information Policy, MHLW

(Note) The figures up to 1970 are compiled as of the end of December and the figures from 1975 onward are compiled as of October 1 of each year.

There has been a change in the response rate for 2009-2011 due to the different survey methods, etc.

Some parts of Miyagi and Fukushima Prefectures were not surveyed in 2011 due to the impact of the Great East Japan Earthquake.

The figures for 2012 and after are of facilities in operation among those recognized by prefectures, designated cities, and core cities.

Detailed Data 3 Current Status of Child Welfare Facilities, etc.

Foster		ents entrusted to take children at home	Number of foster parents registered (households) 10,679	Number of entrusted foster parents (households) 3,817	Number of entrusted children (persons) 4,973	Family home ¹⁾	Taking care of guardians' re (capacity of 5-0	sidences
	Classification	Childcare foster parents	8,445	3,043	3,824		Number of homes	287
	(foster parents	Specialized foster parents	684	176	215		Number of nomes	207
	multiple	may involve multiple Adopting foster parents		233	222	1	Number of	1 061
	registrations)	Relative foster parents	505	495	712		entrusted children	1,261

Facilities	Infant homes ²⁾	Foster homes ²⁾	Short-term therapeutic institutions for emotionally disturbed children ²⁾	Children's self-reliance support facilities ²⁾	Maternal and child living support facilities ²⁾	Self-reliant assistance homes ²⁾
Subjected children	Infants (including toddlers in the case of particular necessity)	Children with no guardian, abused children, and other children in need of foster care in terms of their environment (infants are also included in the case of particular necessity)	Children with mild emotional disturbance	Children who have already committed or are likely to commit delinquencies and other children in need of daily life guidance, etc. due to their family environment or other environmental reasons	Females without a spouse or females in equivalent circumstances and any children who must be removed from their custody	Children that had completed their compulsory education and left their foster homes, etc.
Number of facilities	136	603	46	58	232	143
Capacity	3,877 persons	32,613 persons	2,049 persons	3,686 persons	4,779 households	934 persons
Present number	2,901 persons	27,288 persons	1,399 persons	1,395 persons	3,330 households	516 persons

Small-scale group care ²⁾	1,341 facilities
Community-based small-scale foster homes ²⁾	354 facilities

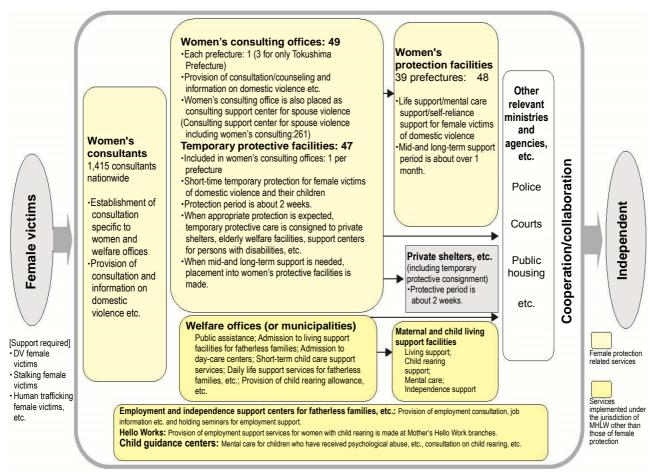
Source: 1) "FY2015 Report on Social Welfare Administration and Services", Administrative Report Statistics Office to the Director-General for Statistics and Information Policy, MHLW (as of the end of March 2016)
2) Equal Employment, Children and Families Bureau, MHLW (as of October 1, 2016)
(Note) Children's self-reliance support facilities include 2 national facilities

DV (Domestic Spousal Violence) Prevention Measures

```
Overview
```

Outline of projects for rehabilitation protective care for women

Combined with 'relevant facilities of projects for rehabilitation protective care for women' and 'services implemented under the jurisdiction of MHLW other than those of female protection regarding support measures for single parent families', female victims' self-reliance support will be implemented. If necessary, cooperation with relevant ministries etc. will be dealt with.



(Note) No. of female consulting staff and No. of women's consulting offices and women's protective facilities are as of April 1, 2015. No. of consulting support centers for spouse's violence is as of November 9, 2015.

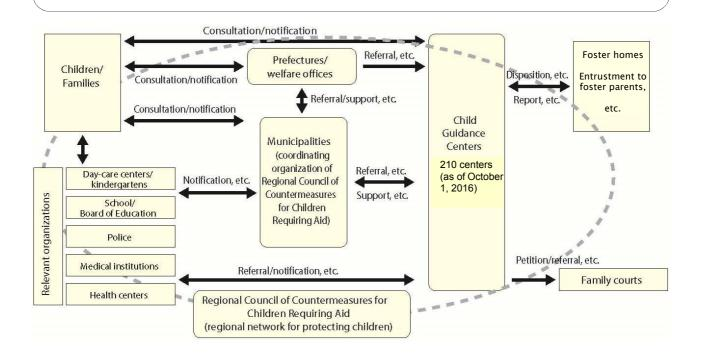
Child Abuse Prevention Measures

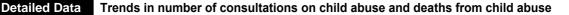
Overview Child Abuse Prevention System in Regions

O The conventional child abuse prevention measures had child guidance centers as the only entity that handled child abuse cases.

The 2004 revision of the Child Abuse Prevention Act, etc., however, added "municipalities" to the entities that are notified of any child abuse in thereby establishing a dual-layer structure system consisting of "municipalities" and "child guidance centers". * The child guidance centers are established in prefectures, designated cities and cities where child guidance centers are established (Yokosuka City and Kanazawa City).

- ONumber of child abuse consultations handled by municipalities has been increasing every year: 40,222 cases in FY2005, 93,458 cases in FY2015
- ORegional Councils of Countermeasures for Children Requiring Aid (networks of relevant organizations of medical care, health, welfare and education) were established in respective municipalities (established in 99.2% of municipalities as of February 1, 2016)
- The 2008 revision of Child Welfare Act enabled any children requiring child care support identified via home visit services for all families with an infant, etc. and pregnant women in particular need of support before childbirth, in addition to children requiring protection, to be included as subjects for support provided by the Council from April 2009 on.
- O Regional Council of Countermeasures for Children Requiring Aid and a coordinating organization of Regional Council of Countermeasures for Children Requiring Aid shall play a central role in supervising administrative affairs, managing the progress of support for children requiring aid and communicating and coordinating with child guidance centers, entities that carry out programs to visit children requiring child care support and other relevant organizations.





OThe number of consultations on child abuse accepted by child consultation centers nationwide increased 8.9 times in FY2015 as compared with FY1999 prior to the enforcement of Child Abuse Prevention Act. (number) 110,000 88,931 100,000 103,286 90,000 73,802 80,000 66,701 59,919 70,000 56,384 60,000 44211 40,639 42,664 50,000 37.323 33,408 34,472 26.569 40,000 23,738 23,274 30,000 17,225 11,631 20,000 10,000 0 2005 2006 2007 2008 2009 2010 2011 1999 2000 2001 2002 2003 2004 2012 2013 2014 2015 * The figures for FY2010 were calculated without Fukushima Prefecture due to the impact of the Great East Japan Earthquake

 \bigcirc A number of deaths due to child abuse \rightarrow Numerous cases of death occurred (43 cases and 44 children other than suicide in FY2016)

												Third Report			port				Sixth Report (July 2010)		I	Seventh Report (July 2011)		Ũ	th Re			th Rep		Tenth Report			кероп		t	Twelfth Report		t
			'	· ·	1, 2004 - D	,	(· · ·	, 2005 - D	er 31	(·	rch 20	,	``	, 2007 - N	, ar 21		11y 20 1008 - Mar.	· ·	(Anr. 1	, 2009 - M	, ar २१	· ·	ly 201	,		l y 201 111 - Mar. 3	,				(Δnr 1	, 2013 - M			, 2013 - M	'		
	(July 1, 2003 - Dec. 31, 2003) (6 months) (6 months)					2005) (1 year)			(Jan. 1, 2006 - Dec. 31, 2006) (1 year)		51,2000	2008) (1 year 3 months)		(1 year)		2010) (1 year)		(1 year)		, 2011)	(1 year)		51,2012)	(1 year)		. ,) 2014) (1 year)			2014) (1 year)								
	Non- suicide	Suicide	Total	Non- suicide	Suicide	Total	Non- suicide	Suicide	Total	Non- suicide	Non- suicide	Suicide	Total	Suicide	Total	Non- suicide	Suicide	Total	Non- suicide	Suicide	Total	Non- suicide	Suicide		Non- suicide	Suicide	Total	Non- suicide	Suicide	Total	Non- suicide	Suicide	Total	Non- suicide	Suicide	Total		
Cases	24	-	24	48	5	53	51	19	70	52	49	29	78	48	100	73	42	115	64	43	107	47	30	77	45	37	82	56	29	85	36	27	63	43	21	64		
Persons	25	-	25	50	8	58	56	30	86	61	51	39	90	65	126	78	64	142	67	61	128	49	39	88	51	47	98	58	41	99	36	33	69	44	27	71		

* The figures were taken from the results of verifying any cases of death due to child abuse in the First through to the Twelfth Report

Independence Support Measures for Fatherless Families

Overview

Outline of self-reliance support for single parent families etc.

- O Enforcement of measures for "support toward employment/self-reliance" since 2002. Promotion has been made focused on <u>4 pillars</u> including "measures for child rearing/life support", "measures for employment support", "measures to secure child care expenses" and <u>"economic support measures"</u>
- Approval of the "Act on Special Measures for employment support for both 'mothers for 'fatherless families' and 'fathers for motherless families'", 2012
- O In accordance with the revised Act of 2014 (*), implemented measures are: enforcement of support system, enforcement of employment support measures and life support measures for child and child rearing, enforcement of dissemination or those measures, expansion of support for motherless families, review of limited provision of both child assistance expenses and public pensions. (*the Mother, Father and Widows Welfare Act and Child Assistance Expense Act))

Promotion Plans for Independence of Fatherless families and widows (formulated by local governments but with the basic policies of the government taken into consideration)

Childcare and living support

- Counseling support by supporting staff for fatherless/motherless family home independence
- Helper dispatch, day-care measures with priority enrollment, etc.
- Child support by learning support volunteer dispatch, etc.
- Functional enhancement of living support facilities for fatherless families

etc.

Employment support

 Promotion of employment support in cooperation with Hello Works, etc. including formulation of independence support programs for both fatherless and motherless families, etc.
 Promotion of Employment and

Independence Support Centers for Fatherless Families, etc. services O Provision of benefits for ability development

etc.

Support for securing childcare expenses

- Promotion of support centers for consultation on childcare expenses
- Promotion of consultation on childcare expenses at Employment and Independence Support Centers for Fatherless
- Families, etc. O Distribution of "handbook on childcare expenses" and leaflets

etc.

Financial support

- Provision of child rearing allowance
- Support of welfare expense loans for motherless and fatherless families and widows
- Support for 12 kinds of welfare expense loans for skill acquirement for employment, children's school trip, etc.

etc.

Outline of Welfare Measures for Fatherless Families, etc.

	Provision of child rearing	Fatherless families with parents being	Recipients:	1,037,645	persons	*2		Housing measures				
uritv	allawanaa	divorced (refer to Detailed Data 1)	Eligible children:	1,639,523	persons	*1	ence	Livelihood guidance,	[1] Living support facilities for fatherless families [2] Welfare Center for both fatherless and	Facilities: Facilities:	238 55	*2 *3
e security		Pension for fatherless	Recipients:	104,862	cases	*1	independence	etc.	motherless families			
Income		families *4 Survivor's basic	Recipients:	5,196,838	cases	*1			[3] Recreation homes for fatherless and motherless families	Facilities:	3	*3
-		pension *4	•				es for		[4] Placement of counselors for	Counselors:	1,710	*1
	Loans of welfare funds for fatherless families	Low or no-interest loans to fatherless and motherless (widow) households	Loans:	35,533	cases	*5	Measures		independence of fatherless and motherless families [5] Daily life support projects for single parent households [6] Day-care measures (priority enrollment)	Dispatched Cases:	3,515	*1
	Loans of welfare funds for motherless families		Loans:	778	cases	*5	Taxation	Tax measures				
	Loans of welfare funds for widows		Loans:	752	cases	*5	Ļ					

(Note) The figures indicated with *1 are as of the end of FY2014,

*2 from "FY2015 Report on Social Welfare Administration and Services", Administrative Report Statistics Office to the

Director-General for Statistics and Information Policy, MHLW (as of the end of March 2016),

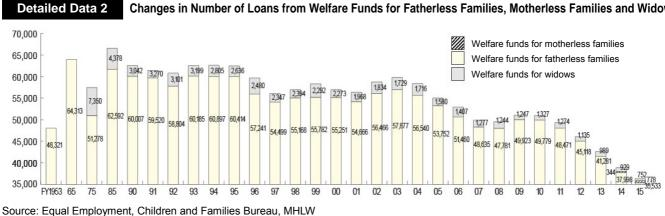
*3 " 2015 Survey of Social Welfare Institutions", Social Statistics Office to the Director-General for Statistics and Information Policy, MHLW and

*4 from "FY2014 Annual Report of Employees' pension and National Pension". The figures include all recipients regardless of the relationship, including those under the former Act.

* 5 Based on a survey by Children and Families Bureau, MHLW (as of the end of FY2015)

Detailed Data ?	Child Rearing Allowance		
Purpose	The promotion of child welfare by contributing to the stable lives of fatherless families resulting from divorce, etc. and their independence (allowance also provided to motherless families from August 2010)		
Recipients	 Mothers with custody of, or other guardians (grandparents, etc.), who are caring for their children (* prior to the first March 31 after their 18th birthday or with specific disabilities younger than 20; hereinafter the same) but who receive no living expenses from the fathers due to divorce of their parents, etc. Fathers with custody of and sharing living expenses with children that do not receive living expenses with the mothers due to the divorce of their parents, etc. 		
Monthly amount of allowance	One child: $¥42,290 \sim ¥9,980$ Two children: $¥9,990 \sim ¥5,000$ Additional amount per child for the third child on: $¥5,990 \sim ¥3,000$		
Income limit	Recipient's annual income in the previous year is less than ¥1.3 million (2-person household) In case of annual income of ¥1.3 million or more but less than ¥3.65 million, the amount of allowance is suspended in a ¥10 unit according to the income. Note that annual income in the previous year is less than ¥6.1 million (6-person household) for guardians rearing orphans, etc. Anyone qualified to receive the allowance applies for it and then the prefectural governor or the mayor or head of a town/villages with a welfare office authorizes it and the allowance is then provided via financial institutions 3 times a vear (in April, August, and December).		
Methods of provision			
Provision status (as of the end of FY2014)	Number of recipients: 1,037,645 (fatherless households:944,309, motherless households: 60,537, others: 32,799) Breakdown of fatherless households by reason Breakdown of motherless households by reason Separated Divorced: 829,066 Others: 819 Breakdown of motherless households by reason Widowed: 7,016 Unmarried mother: 98,970 Disabled father: 5,169 Deserted: 2,302 Domestic Violence 967 Protection Order Protection Order		

Source: Survey by Children and Families Bureau, MHLW



Changes in Number of Loans from Welfare Funds for Fatherless Families, Motherless Families and Widows

Maternal and Child Health Measures

Overview	· · ·			
	(As of March 201			
Category	Adolescence Pregnancy Child birth Infancy Childhood (from 1-year-old up to entry of elementary school) School child period			
Health checkups, etc.	Prenatal/postnatal health checkups Prenatal/postnatal health checkups Prenatal/postnatal health checkups (1 yr. 6 mo. child health checkups) (3 yr. child health checkups) Screening for inborn error of metabolism, etc. Neonatal hearing test HTLV-1 transmission prevention project Vertical hepatitis B transmission prevention project			
Health guidance, etc.	Report on pregnancy and issuance of MCH handbook Other is it guidance, etc. by public health nurses, etc. (Health checkups for prenatal/postnatal, neonatal, premature infants) Other is all families with an infant ("Hello Baby projects") (*2) Other is all families with an infant ("Hello Baby projects") (*2) Other is all families with an infant ("Hello Baby projects") (*2) Other is all families with an infant ("Hello Baby projects") (*2) Other is all families with an infant ("Hello Baby projects") (*2) Other is all families with an infant ("Hello Baby projects") (*2) Other is all families with an infant ("Hello Baby projects") (*2) Other is all families with an infant ("Hello Baby projects") (*2) Other is all families with an infant ("Hello Baby projects") (*2) Other is all families with an infant ("Hello Baby projects") (*2) Other is all families with an infant ("Hello Baby projects") (*2) Other is all families with an infant ("Hello Baby projects") (*2) Other is all families with an infant ("Hello Baby projects") (*2) Other is all families with an infant ("Hello Baby projects") (*2) Other is all families with an infant ("Hello Baby projects") (*2) Other is all families with an infant ("Hello Baby projects") (*2) Other is all families with an infant ("Hello Baby projects") (*2) Other is all families with an infant ("Hello Baby projects") (*2) Other is all families with an infant ("Hello Baby projects") (*2) Other is all families with an infant ("Hello Baby projects") (*2) Other is all families with an infant ("Hello Baby projects") (*2) Other is all families with an infant ("Hello Baby projects") (*2) Other is all families with an infant ("Hello Baby projects") (*2) Other is all families with an infant ("Hello Baby projects") (*2) Other is all families with an infant ("Hello Baby projects") (*2) Other is all families with an infant ("Hello Baby projects") (*2) Other is all families with an infant			
Medical aid, etc.	Hospitalization/ midwives' help Subsidy for specific infertility treatment expenses Medical care for premature infants Official care for provision of special milk for inborn error of metabolism Official treatment and education services for children with tuberculosis Official care network projects Ofhild abuse prevention medical network projects			
Medical measures, etc.	 Healthy parents and children 21 (2nd) Dissemination and utilization of maternity mark Healthy next generation development research project (health, labour, welfare and science research) 			

Promotion System of Maternal and Child Health Services

	Municipalities (Health centers)		Prefectures (Health centers)
	 Basic maternal and child health services 		 Specialized maternal and child health services
Health checkups, etc.	Health checkups for expectant or nursing mothers, infants and toddlers (those aged 1 year and 6 months, those aged 3)		Screening for congenital dysbolism, etc.
Health care guidance, etc.	 Issuance of the Maternal and Child Health (MCH) handbook Pre-marital class, mothers' class, child-rearing class, etc. 	Technical assistance	 Infertility counseling, health care education for women, etc.
Home-visit guidance	 Home-visit guidance for expectant or nursing mothers and neonates Home-visit guidance for premature infants 		
Medical aid, etc.	Medical care for premature infants		

Detailed Data 1

Changes in Maternal and Child Health Indices

Veer	Live birth rates	Infant mortality rate	Neonatal mortality rate	Perinatal death rate	Maternal mortality rates	Foetal death rates
Year	(per 1,000 population)	(per 1,000 live births)	(per 1,000 live births)	(per 1,000 total births ¹⁾)	(per 100,000 total births ²)	(per 1,000 total births ²⁾)
1965	18.6	18.5	11.7		80.4	81.4
1975	17.1	10.0	6.8		27.3	50.8
1985	11.9	5.5	3.4	15.4	15.1	46.0
1995	9.6	4.3	2.2	7.0	6.9	32.1
1997	9.5	3.7	1.9	6.4	6.3	32.1
1998	9.6	3.6	2.0	6.2	6.9	31.4
1999	9.4	3.4	1.8	6.0	5.9	31.6
2000	9.5	3.2	1.8	5.8	6.3	31.2
2001	9.3	3.1	1.6	5.5	6.3	31.0
2002	9.2	3.0	1.7	5.5	7.1	31.1
2003	8.9	3.0	1.7	5.3	6.0	30.5
2004	8.8	2.8	1.5	5.0	4.3	30.0
2005	8.4	2.8	1.4	4.8	5.7	29.1
2006	8.7	2.6	1.3	4.7	4.8	27.5
2007	8.6	2.6	1.3	4.5	3.1	26.2
2008	8.7	2.6	1.2	4.3	3.5	25.2
2009	8.5	2.4	1.2	4.2	4.8	24.6
2010	8.5	2.3	1.1	4.2	4.1	24.2
2011	8.3	2.3	1.1	4.1	3.8	23.9
2012	8.2	2.2	1.0	4.0	4.0	23.4
2013	8.2	2.1	1.0	3.7	3.4	22.9
2014	8.0	2.1	0.9	3.7	2.7	22.9
2015	8.0	1.9	0.9	3.7	3.8	22.0
2016	7.8	2.0	0.9	3.6		21.0

Source: "Vital Statistics", Vital, Health and Social Statistics Office to the Director-General for Statics and Information Policy, MHLW. (Note) 1. The figures denote the sum of the number of live births and that of foetal deaths at 22 completed weeks and over of gestation.

2. The figures denote the sum of the number of live births and that of foetal deaths.

3. The figures for 2016 are preliminary data.

Detailed Data 2

2 Inborn error in metabolism searching (FY 2015)

Number of live births	Inborn error in metabolism searching		
	Number of examinees	Rate of examinees	
(A) (person)	(B) (person)	(B/A)(%)	
999,487	1,084,468	108.5	

Source: Survey by Children and Families Bureau, MHLW

(Note) Due to including low body weight blood redrawn children with body weight of 2,000grams or lower, the rate of examinees sometimes surpasses 100%.

Detailed Data 3

Number of Cases of Medical Care Benefits for Premature Babies, etc.

Home-visi	t guidance	Number of cases where provision of
Actual number of	Cumulative number of	benefits for medical aid for premature
persons received guidance	persons received guidance	infants was decided
53,279	65,775	30,470

Source: "Report on Regional Public Health Services and Health Promotion Services" (FY2015), Administrative Report Statistics Office to the Director-General for Statistics and Information Policy

"FY2015 Report on Social Welfare Administration and Services", Administrative Report Statistics Office to the Director-General for Statistics and Information Policy for the number of cases where provision of benefits for medical aid for premature infants was decided.